Wenzhou Safewire Electric CO., Ltd.

SPECIFICATION SHEET

PRODUCT NAME: underfloor socket

PRODUCT No.: HTD-622AS





HTD-622AS

Address: 2nd floor, Wealth Garden, Liushi town, Yueqing, Wenzhou, China, 325604

Tel:0086-577-61725369 Mob:0086-18612380398

ZIP:325604

(E-mail): info@safewirele.com (WEB): http://www.safewirele.com

<u>Technical parameters & characteristic</u>:

1) Working environment:

1. The environment temperature:-5°C~/40°C

2. The rated voltage: $100V^{2}$

3. Rated current: 10A, 13A, 16A, 20A

2) Characteristic:

1	Model	HTD-622AS	6	HS Code	8536690000
2	Brand Name	Safewire or OEM brand	7	Market standard	Customized
3	Туре	floor socket	8	Place of origin	Wenzhou,Zhejiang, China
4	Color	Golden, silver	9	Frequency	50Hz~60Hz
5	Grounding	Standard grounding	10	Current Type	AC

3) <u>Technical parameters</u>:

Serial No.	Parameter	Description
1	Panel materials	Plastic
2	Material	ABS, galvanised steel
3	Overall Frame & Lid (mm)	169*141.5
4	Compact floor cut-out(mm)	(130-135)*(157-165)*(76-110)
5	Thickness of concavity/Frame lid recess	8
	(mm)	
6	Installation depth(mm)	76~110
7	Plug top clearance(mm)	14~48
8	Available modules	8 ways modules
9	Accessories plates	90*80mm
10	G.W.	14.2KG/Carton
11	N.W.	13.2KG/Carton



Application:



























Safewire product range is applied for concrete floor /raised floor/access floor; carpet, rubber, Material and wooden floor are suggested.
Filling material is same as floor material.



CE certificate by TUV, Germany



LVD test report

TÜVRheinland Precisely Right.	Page 2 of 19	Report No.: 50202403 00
	TEST REPORT	
Report No:	50202403 001	
Applicant's name:	Feilifu Technology Co., Ltd.	
Applicant's address:	No.18, Chunhui Middle Road, Yongan Industrial Zone, X City, Zhejiang Province, China	lanju County, Taizhou
Sample description::	Empty Enclosure (Box for Electrical Accessories-Floor B	ox)
Model:	HTD-622AS, HTD-624AS, HTD-624AS (side mounting),	HTD-626AS, HTD-628AS
Date of receipt of test item:		ilding, 163 Ping Yun Rd,
	Tianhe District, Guangzhou, China	
Test standard:	EN 60670-23:2008 in conjunction with EN 60670-1:2005	
Test date(s):	Refer to cover page	
Test result:	The test results are in compliance with the above mention	ned standards.
Date of issue:	Refer to cover page	
Other aspects:	I.	

Tel:

TÜV Rheinland LGA Products GmbH - Tillystraße 2 - 90431 Nürnberg

(F The CE marking may be used if all relevant and effective EC Directives are complied with.

3 sat



Product Show:



Features:

Our floor boxes are boxes for installation recessed in floor with possibilities of add decorative materials like carpet, parquet or other finishes, on the lid.

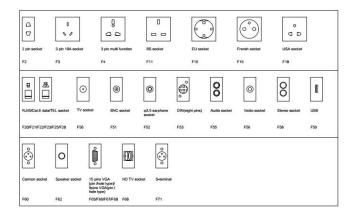
- 1. **Perfect finish**:Our range of access and screed Floor Boxes are available with 1, 2, 3 or 4 compartments and Blends in fully with the surroundings
- 2. **Safety guaranty**:Frame &lid moulded from high impact ABS plastic material and self-extinguishing, halogen-free materials, guaranty of safety for people and equipment.
- 3. **Protected opening system**: Easy grip recessed lifting handle and only be opened by pulling both opening clips at the same time. The clips of floor boxes are self-positioning and secure the fastening.
- 4. **Easy installation**:Clamp fixing of receptacle and Data outlet for fast installation.No junction box is required for installing floor boxes in raised floors.
- 5. The carpet protective frame is overlapping the edge of the floor and is to protect the carpet material against fraying at the edge.
- 6. Add the galvanized sheet bottom box, it can use in concrete floor.



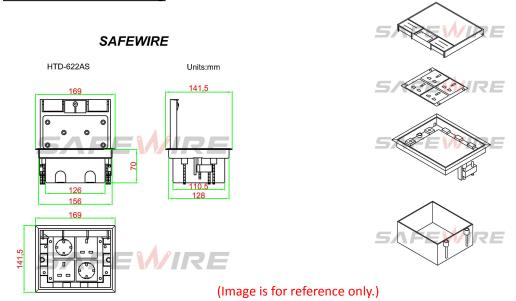
Available sockets or modules types:

SAFEWIRE

45 Type Function Accessories



HTD-622AS Outline drawing:



Package:12 Pcs inner box into a master carton. Poly bag with box packing.







Access floor socket



Socket with Plastic film



boxes with polyfoam



Socket with kraft paper



Socket into inner box



Put to pallet



Master carton with shrink film with pallet

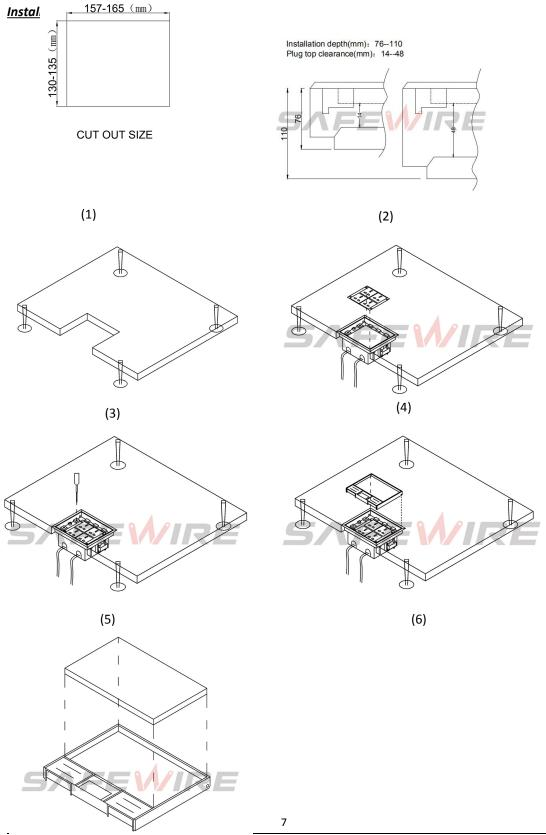


Warehouse



Deliver the goods to you on time

www.safewirele.com





(7)

1.Floor box(For concrete floor)

Align floor box in centre as delivered. Bend open ears and fix to raw ceiling.

- 2.Steel armored conduit(For trunking system/Access floor).Bend open perforation in the sides of floor box and insert steel armored conduct.
- 3.Put under floor box into cut out and adjust height(For raised floor) .Put under floor box into hole/location of raised floor.Then move the adjustable screw in clockwise direction until screws are tightened with flooring.lead the lines into plastic bottom box.
- 4.Installing Heavy current/Data systems

Insert heavy current devices from the top and connect from below and snaptabs into the frame; Insert connected data Jacks from below into the plate, Fasten equipped plate accordingly.

5. Connecting and earthing.

Connect heavy carrent/Data with the lines which are lead into bottom box. And connect earthing lines of floor cable systems with earthing screw of bottom box torgue > 0.4N.m. Verify reliable and safe.

6. Assembly and plug into underfloor box.

Inset heavy carrent and low carrent plugs into frame.

7. Single outlet

Lead heavy and low carrent plug cable cord from edge lord outlet lid.

Filling stuff and levelling to floor

Fill the sunken area of panel neatly with filling stuff according surface material of floor .Adjust wnder floor box height flush over the four levelling screws.

Attentions:

- 1. Dispose of trash in bottom box and prevent dirt and debris from entering inside.
- 2.The sealing ring is closely attached to the smooth surface to prevent water leakage.
- 3. When installing, pay attention to the opening direction, the length of the conductor to the bottom box shall not exceed 10cm, Set aside at least 200 mm of cable.
- 4. When installing and wiring, Product should avoid direct contact with corrosive liquid, gas (strong acid, strong alkali, paint).
- 5.Please close cover when not used.

Safety Warning:

- 1. This is a class I product and must be earthed
- 2. This product must be installed/wired by a qualified electrician
- 3. For indoor use only.
- 4. For concrete floor/access floor. base on different bottom box.



Wenzhou Safewire Electric Co.,Ltd. 2nd floor, Wealth Garden, Liushi town, Yueqing, Wenzhou,China ,325604