

No.152 Xingguang Road, Xingguang industry zone, Liushi town, Yueqing, Wenzhou,China ,325604 Tel:0086-577-62799688: Email:info@safewirele.com;

www.safewirele.com

Wenzhou Safewire Electric CO., Ltd.

SPECIFICATION SHEET

PRODUCT NAME: Desktop socket

PRODUCT No.: FZ-507





FZ-507

ADD: 152 xinguang industrial zone, yueqing city, zhejiang province

(TEL):0086-577-62799688
(E-mail): info@safewirele.com
(WEB): http://www.safewirele.com



No.152 Xingguang Road, Xingguang industry zone, Liushi town, Yueqing, Wenzhou, China ,325604 Tel:0086-577-62799688; Email:info@safewirele.com;

www.safewirele.com

<u>Technical parameters & characteristic</u>:

1) Working environment:

1. The environment temperature:-5°C~/40°C

2. The rated voltage: $100V \sim 250V$

3. Rated current: 10A, 13A, 16A, 20A

2) **Characteristic**:

1	Model	FZ-507	6	HS Code	8536690000
2	Brand Name	Safewire or OEM brand	7	Market standard	Customized
3	Туре	Desktop socket	8	Place of origin	Zhejiang , Wenzhou, China
4	Color	Silver/black/white	9	Frequency	50Hz~60Hz
5	Grounding	Standard grounding	10	Current Type	AC

3) <u>Technical parameters</u>:

Serial No.	Parameter	Description
1	Panel Material	Aluminum alloy/steel
2	Surface finish	Painted/Brushed Oxygenated
3	Power bar Dimension(mm)	233*62
4	Base box (mm)	223*52*45
5	Capacity of modules /Interface size	Max.8 ways 45*45mm modules
6	Configuration	Power outlet+Data outlet or USB charging+HDMI+VGA+Audio
		socket : Customized as required
7	Cable length	1.5m, 2m,3m or required length
8	Available modules	45*45mm Type series



No.152 Xingguang Road, Xingguang industry zone, Liushi town, Yueqing, Wenzhou,China ,325604 Tel:0086-577-62799688; Email:info@safewirele.com;

www.safewirele.com

Application:

























- Office and education
- Industry and Engineering
- Presentation and retail;
- Orientation and safety;
- Transit areas and parking;
- Hotels, hospitality and wellness;
- Health, sport and leisure;
- Art and culture;

CE certificate by TUV, Germany

CERTIFICATE of Conformity Low Voltage Directive 2014/35/EU Registration No.: AN 50423468 0001 Report No.: 50202406 001 Holder: Feliffu Technology Co., Ltd. No. 18, Chunhui Middle R. Carju County, Taizhou City, Zhejiang Province P. R. China Product: Empty Enclosure (Box for Electrical Accessories-Deaktop) Identification: PS01-D, PS01-N, PS01-D, PS01-N, PS03-N, PS01-D, PS01-N, PS01-N,

LVD test report

TÜVRheinland Precisely Right.	1 Page 2 of 21 Report No.: 50202406 001		
	TEST REPORT		
Report No:	50202406 001		
Applicant's name:	Feilifu Technology Co., Ltd.		
Applicant's address:	No.18, Chunhui Middle Road, Yongan Industrial Zone, Xianju County, Taizhou City, Zhejiang Province, China		
Sample description: :	Empty Enclosure (Box for Electrical Accessories-Desktop)		
Model			
Date of receipt of test item	Refer to cover page		
Test location			
Test standard:	EN 60670-1:2005+A1:2013		
Test date(s)	Refer to cover page		
Test result:	The test results are in compliance with the above mentioned standards.		
Date of issue:	Refer to cover page		
Other aspects:	I		
N/A			



No.152 Xingguang Road, Xingguang industry zone, Liushi town, Yueqing, Wenzhou,China ,325604 Tel:0086-577-62799688; Email:info@safewirele.com;

www.safewirele.com

Product Show:





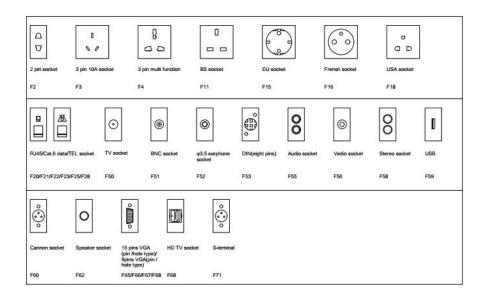
Features:

- 1) .Double function switch combine indicator and control;
- 2) Wall mounting facility is optional;
- 3). Support wide range of power and data accessories available to meet all requirements;
- 4). The length of product & cord cable are customized by requirement.

vailable for 45*45mm type international sockets or modules types:

SAFEWIRE

45 Type Function Accessories



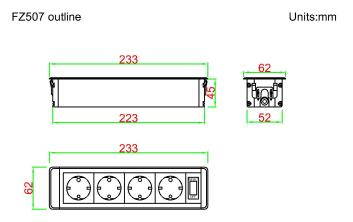


No.152 Xingguang Road, Xingguang industry zone, Liushi town, Yueqing, Wenzhou, China ,325604 Tel:0086-577-62799688; Email:info@safewirele.com;

www.safewirele.com

FZ-507 Outline drawing:

SAFEWIRE



Package: 18 Pcs inner box into a master carton. Poly bag with box packing.



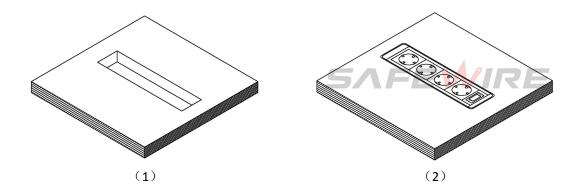


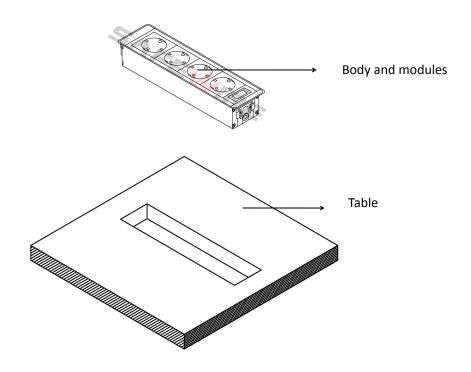
No.152 Xingguang Road, Xingguang industry zone, Liushi town, Yueqing, Wenzhou, China ,325604 Tel:0086-577-62799688; Email:info@safewirele.com;

www.safewirele.com

Installation Process

- 1. First, make holes in the table according to the appropriate size
- 2. Put the product into the cutting hole.







No.152 Xingguang Road, Xingguang industry zone, Liushi town, Yueqing, Wenzhou, China ,325604 Tel:0086-577-62799688; Email:info@safewirele.com;

www.safewirele.com

Attentions:

- 1.Use only in normal temperature.Do not expose to conditions that harm to the product's safety, such as humidity, dusty and corrosives.
- 2.Properly connecting and installing according to the rated voltage ,frequency,rated current and function identification of the product
- 3. All dimension quoted are nominal only. Drawings, images and text are for illustrative perposes only and product details and dimension are subject to change without notice.

Safety Warning:

- 1)This is a class I product and must be earthed.
- 2)This product must be installed/wired by a qualified electrician.
- 3)before installation/maintnance ,ensure the mains supply is switched off and the circuit fuses are removed or circuit breakers switch off.
 - 4)For indoor use only.