

2nd floor, Wealth Garden, Liushi town, Yueqing, Wenzhou, China ,325604

Wenzhou Safewire Electric CO., Ltd.

SPECIFICATION SHEET

PRODUCT NAME: Cabinet PDU

PRODUCT No.: SFGLC86-1





Tel:0086-577-61725369; Mob:0086-18612380398;ZIP:325604

(E-mail): info@safewirele.com (WEB): http://www.safewirele.com



2nd floor, Wealth Garden, Liushi town, Yueqing, Wenzhou, China ,325604

Quick Details:

Serial No.	Parameter	Description
1	Safewire item	SFGLC86-1
2	Panel Material	Aluminum alloy
3	Panel dimension	86*86*40mm
4	Color	Champaign gold/Rose-bengal/black/Stainless steel
		silver
5	Available modules	45*45mm socket

Application:




1. Feature of Safewire Counter top socket:

1.Customization OEM & ODM Production:Reasonable MOQ ≤100 Units.



Wenzhou Safewire Electric Co.,Ltd.



2.304 Stainless / Chrome surface finish , more performance anti-corrosion & anti-oil



3. More optional color like Silver/Black/White/Graphite etc.



2. Advantage of Safewire Counter top socket:



Wenzhou Safewire Electric Co., Ltd.

2nd floor, Wealth Garden, Liushi town, Yueqing, Wenzhou, China ,325604

1. IP44 pop up socket with shutter, hidden socket!



2.International 45×45 mm /86 type switch ,bluetooth, 4.2USB, PD USB Charger and socket.

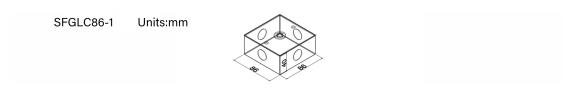


3. Supply with GST or Cable Connector accessores etc.



3. Specification of Safewire Counter top socket:

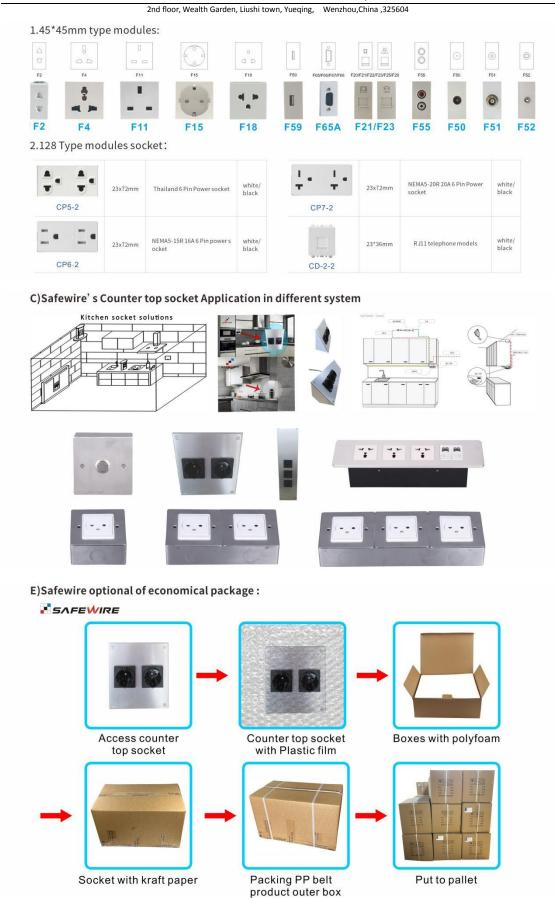
A) Product dimension:



B) Available installation modules/socket/accessories:



Wenzhou Safewire Electric Co.,Ltd.





Wenzhou Safewire Electric Co., Ltd.

2nd floor, Wealth Garden, Liushi town, Yueqing, Wenzhou, China, 325604

Installation Process

- 1. screw and fix the bottom box.
- 2. Fixing socket modules. Assembly the socket or data Jack into the plastic frame and press frame ensure them combine tightly.
- 3. Keep socket modules connected by inner wire (it should be copper core 1.5mm²9~20 wire and length should be suitable). Then earthing and ensure inner wire tightly with modules.

Attentions:

- 1. Prevent from corrosive liquid, gas (strong acid, strong alkali, paint) and humidity.
- 2. All dimension quoted are nominal only. Drawings, images and text are for illustrative perposes only and product details and dimension are subject to change without notice.

Safety Warning:

- 1)This is a class I product and must be earthed
- 2)This product must be installed/wired by a qualified electrician
- 3)before installation/maintnance ,ensure the mains supply is switched off and the circuit fuses are removed or circuit breakers switch off
 - 4)For indoor use only

RoHS Certificate of Compliance: Conforms with the Directive 2002/95/EC (ROHS)