SPECIFICATION SHEET

PRODUCT NAME: Pop up floor socket

PRODUCT No.: HTD-3





HTD-3

ADD: 152 xinguang industrial zone, yueqing city, zhejiang province

(TEL):0086-577-62799688
(E-mail): info@safewirele.com
(WEB): http://www.safewirele.com



No.152 Xingguang Road, Xingguang industry zone, Liushi town, Yueqing, Wenzhou, China ,325604

Technical parameters & characteristic:

1) Working environment:

1. The environment temperature:- 5° C $^{\sim}$ / 40° C

2. The rated voltage: 100V~~250V

3. Rated current: 10A, 13A, 16A, 20A

2) **Characteristic:**

1	Model	HTD-3	6	HS Code	8536690000	
2	Brand Name	Safewire or OEM brand	7	Market standard	Customized	
3	Туре	floor socket	8	Place of origin	Zhejiang, Wenzhou, China	
4	Color	Golden, silver	9	Frequency	50Hz~60Hz	
5	Grounding	Standard grounding	10	Current Type	AC	

3) **Technical parameters:**

Serial No.	Parameter	Description
1	Panel Material	Brass alloy/Alu alloy
2	Surface finish	Wire drawing/Polishing/Spray painting
3	Panel Dimension(mm)	Ø150
4	Cutout(mm)	105x105
5	Capacity of modules	3 ways modules
6	Bracket material	Zinc Alloy & Alu Alloy
7	Sink box Thickness	1.2mm
8	Sink box Material	Steel+Zinc plated
9	Available modules	45*45/45*22.5(mm)
10	Damping device (DP)	Normal Pop-up & Soft Pop-up available
11	N.W(kg)	20.3
12	G.W(kg)	21.6
13	Carton size(cm)	41.5*32.5*32.5



No.152 Xingguang Road, Xingguang industry zone, Liushi town, Yueqing, Wenzhou, China ,325604

lication:

























- Office and education
- Industry and Engineering
- Presentation and retail;
- Orientation and safety;
- Transit areas and parking;
- Hotels, hospitality and wellness;
- Health, sport and leisure;
- Art and culture;



CE certificate by TUV, Germany



LVD test report

TÜVRheinland Precisely Right.	1" Page 2 of 19 Report No.: 502023	99 0			
	TEST REPORT				
Report No	50202399 001				
Applicant's name:	Feilifu Technology Co., Ltd.				
Applicant's address :	No.18, Chunhui Middle Road, Yongan Industrial Zone, Xianju County, Taizho City, Zhejiang Province, China	u			
Sample description::	Empty Endosure (Box for Electrical Accessories-Floor Box)				
Model:	HTD-1, HTD-1L, HTD-101, HTD-101P, HTD-102, HTD-102P, HTD-10382R, I	HTD			
	120K, HTD-120KP, HTD-140FK, HTD-140FKP, HTD-146K, HTD-146KP, HTD-16				
	HTD-16L, HTD-1602, HTD-1602L, HTD-17X, HTD-17XL, HTD-18, HTD-18L,	нт			
	180K, HTD-180KP, HTD-2, HTD-2P, HTD-210CK, HTD-210CKP, HTD-26, H	ID-			
	26L, HTD-28, HTD-28L, HTD-3, HTD-3P, HTD-30, HTD-4D, HTD-71, HTD-71	L,			
	HTD-140YK, HTD-140YKP, FD221, FD666-T/LB/H1, FD777-T/F/H1				
Date of receipt of test item:	Refer to cover page				
Test location:	Room 02, The 2nd floor No.201, GRG Technological Building, 163 Ping Yun Tianhe District, Guangzhou, China	Rd,			
Test standard:	EN 60670-23:2008 in conjunction with EN 60670-1:2005				
Test date(s):	Refer to cover page				
Test result:	The test results are in compliance with the above mentioned standards.				
Date of issue:	Refer to cover page				
Other aspects:	ı				
NA					

No.152 Xingguang Road, Xingguang industry zone, Liushi town, Yueqing, Wenzhou, China ,325604

Product Show:







Brass color

Silver color


Bottom box

Features:

- 1. Easy Die-cut: round shape of Ø120mm.
- 2. Fast-wiring: more terminal block for 1~2.5m² rigid wire or0.5~6m² prepared flexible wire.
- 3. Easy-Installation: Patented technology of clip flush mounting frame of modules replacement. Save labor cost.

1. Easy-Installation





3. Safety Damping Device







Pop-up Slowly More Safety



10 times

The opening speed of which is 10 times slower than regular products.

2.Fast-Wiring





4. Heavy Material Box



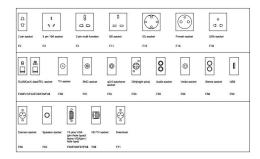


No.152 Xingguang Road, Xingguang industry zone, Liushi town, Yueqing, Wenzhou, China , 325604

Available for F type 45*45mm type or D type22.5*45mm international sockets or modules types:

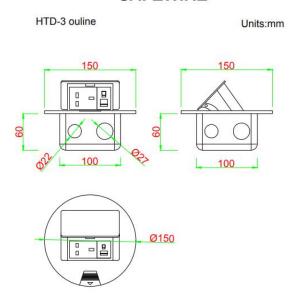
SAFEWIRE

45 Type Function Accessories



HTD-3 Outline drawing:

SAFEWIRE



Package:20 Pcs inner box into a master carton. Poly bag with box packing.

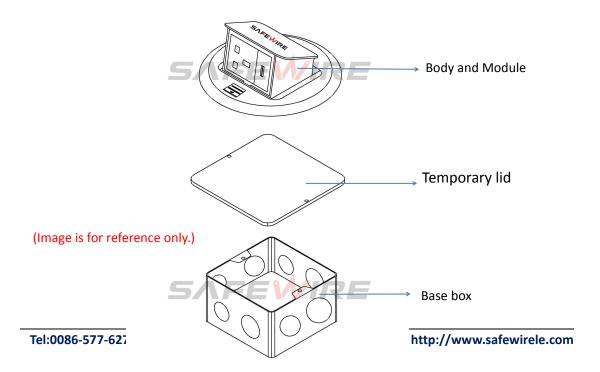


No.152 Xingguang Road, Xingguang industry zone, Liushi town, Yueqing, Wenzhou, China ,325604



Installation Guide

- 1.Swing out from its floor mounted frame thru a spring attached finger level. Outlet bracket is attached to its pop up cover .
- 2. Remove panel from the bottom box along with the electrical modules.
- 3. Remove lid surface, Insert the 10--12mm lead head into the terminal of floor box.
- 4. Fix the flooring with spare screws on bottom box and place it in embedded hole.





No.152 Xingguang Road, Xingguang industry zone, Liushi town, Yueqing, Wenzhou, China ,325604

Attentions:

- 1.Dispose of trash in bottom box and prevent dirt and debris from entering inside.
- 2. Prevent from corrosive liquid, gas (strong acid, strong alkali, paint) and humidity.
- 3. When installing, pay attention to the opening direction, the length of the conductor to the bottom box shall not exceed 10cm, Set aside at least 200mm of cable.
- 4. All dimension quoted are nominal only. Drawings , images and text are for illustrative perposes only and product details and dimension are subject to change without notice.

Safety Warning:

- 1. This is a class I product and must be earthed
- 2. This product must be installed/wired by a qualified electrician
- 3. For indoor use only.
- 4. For concrete floor.