

Wenzhou Safewire Electric CO., Ltd.

SPECIFICATION SHEET

PRODUCT NAME: PRODUCT No. :

PRODUCT NAME: Pop up floor socket/Service power

<u>HTD-16</u>



ADD: 152 xinguang industrial zone, yueqing city, zhejiang province, China

1

(TEL) :0086-577-62799688

(E-mail) : info@safewirele.com

(WEB): http://www.safewirele.com



<u>Technical parameters & characteristic :</u>

1) Working environment:

- 1. The environment temperature:-5°C $^{/40}$ °C
- 2. The rated voltage : 100V~~250V
- 3. Rated current: 10A、13A、16A、20A

2) Characteristic:

1	Model	HTD-16	6	HS Code	8536690000
2	Brand Name	Safewire or OEM brand	7	Market standard	Customized
3	Туре	floor socket	8	Place of origin	Zhejiang, Wenzhou, China
4	Color	Golden, silver	9	Frequency	50Hz~60Hz
5	Grounding	Standard grounding	10	Current Type	AC

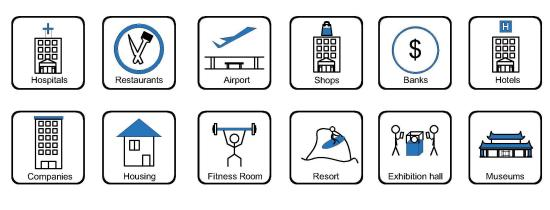
3) *Technical parameters :*

Serial No.	Parameter	Description
1	Panel Material	Brass alloy/Alu alloy
2	Surface finish	Wire drawing/Polishing/Spray painting
3	Panel Dimension(mm)	120*120
4	Cutout(mm)	100x100
5	Capacity of modules	3 ways modules
6	Bracket material	Zinc Alloy & Alu Alloy
7	Sink box Thickness	1.2mm
8	Sink box Material	Steel+Zinc plated
9	Available modules	45*45/45*22.5(mm)
10	Damping device (DP)	Normal Pop-up & Soft Pop-up available
11	N.W(kg)	1.00 (Brass alloy);0.76(Alu alloy)
12	G.W(kg)	20.8(Brass alloy);15.8(Alu alloy)
13	Carton size(cm)	41.5x27x27



Wenzhou Safewire Electric Co.,Ltd. No.152 Xingguang Road, Xingguang industry zone, Liushi town, Yueqing, Wenzhou,China ,325604

Application :



- Office and education
- Industry and Engineering
- Presentation and retail;
- Orientation and safety;
- Transit areas and parking;
- Hotels, hospitality and wellness;
- Health, sport and leisure;
- Art and culture;



CE certificate by TUV, Germany

			A			
	CER	TIFICATE	TÜVRheinland			
	of Conformity					
	Low Voltage	J				
	Registration No.:	AN 50423434 000	1			
	Report No.:	50202399 001				
Holder:	Feilifu Technolo No. 18, Chunhui Yongan Industri Taizhou City, Zh P. R. China		ty,			
Product:	Empty Enclosure (Box for Electrical Accessories-Floor Box)					
Identification:	Type Designation:	mation: PD221, PD66-T/LB/RI, PD777-T/F/RI, NTD-1, NTD-11, NTD-10, HTD-101P, NTD-102, HTD-149, PTD-1032, NTD-102, HTD-140FK, NTD-140FEP, HTD-146K, NTD-30, HTD-140FK, NTD-140FEP, HTD-146K, NTD-160, HTD-1602L, HTD-17X, HTD-17X, HTD-18, (continue on page 0002)				
Technical Report and tested sample is in co Voltage Directive. This	documentation are at the L nformity with Annex I of Co s certificate does not imply he use of a TÜV Rheinland certificate in connection w	uation of a sample of the abc icence Holder's disposal. Th suncil Directive 2014/38/EU, r assessment of the series-pr mark of conformity. The hold ith the EC declaration of con	ve mentioned product. s is to certify that the eferred to as the Low oduction of the product er of the certificate is			
		Ce	rtification Body			
			the full			
Date 26.11.2018	Contractory of	21	ISO ANIMON			

LVD test report

TEST REPORT					
Report No	50202399 001				
Applicant's name:	Feilifu Technology Co., Ltd.				
Applicant's address :	No. 18, Chunhui Middle Road, Yongan Industrial Zo City, Zhejiang Province, China	18, Chunhui Middle Road, Yongan Industrial Zone, Xianju County, Taizhou ty, Zhejiang Province, China			
Sample description::	Empty Endosure (Box for Electrical Accessories-Floor Box)				
Model:	HTD-1, HTD-1L, HTD-101, HTD-101P, HTD-102, H 120K, HTD-120KP, HTD-140FK, HTD-140FKP, HT				
	HTD-16L, HTD-1602, HTD-1602L, HTD-17X, HTD-17XL, HTD-18, HTD-18L, HTD 180K, HTD-180KP, HTD-2, HTD-2P, HTD-210CK, HTD-210CKP, HTD-26, HTD-				
	26L, HTD-28, HTD-28L, HTD-3, HTD-3P, HTD-30, HTD-140YK, HTD-140YKP, FD221, FD666-T/LB/H				
Date of receipt of test item	Refer to cover page				
Test location:	Iocation				
Test standard: EN 60670-23:2008 in conjunction with EN 60670-1:2005		2005			
Test date(s): Refer to cover page					
Test result:	sult				
Date of issue:	Refer to cover page				
Other aspects:	1				
NA					

Tel:0086-577-62799688;




Product Show:



Features:

1.Easy to install: Fast connect wire for terminal block as fast wiring connection.



2. More Strong Scratch Resistance: Surface finish made from Brass by combination of tough material, Aluminum (ADC12).

3.durablesocketreceptacle:Usingelasticphosphor copper , high conductivity ,pulling andplugging over 15000 times.PC+ABS fireproof : 850degree C temp.;Oxygen Insulation & Fireresistance in accordance with UL94 standard.

4. Long lifetime of push button: ,more than 5000 times of push button.

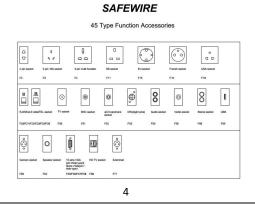
5.More soft and slow damping device:The damping speed of our device is 10 times slower than similar products.Our damping have been patented





The floor socket equipped with soft starting device, the opening speed of which is 20 times slower than regular products. State for opening: uniform speed, slow.

7.More heavy duty of bottom boxes:Thickness of bottom boxes body is over 1mm. Available for F type 45*45mm type or D type23*26mm international sockets or modules types:

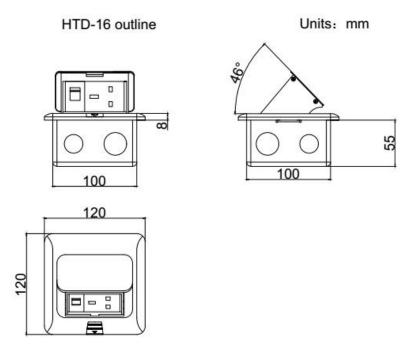


Tel:0086-577-62799688;



HTD-16 Outline drawing:

SAFEWIRE



Package:20 Pcs inner box into a master carton.Poly bag with box packing.





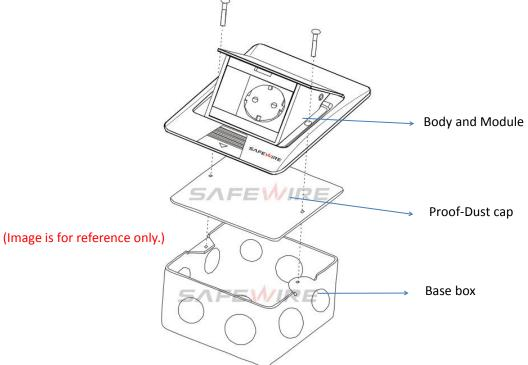
Installation Guide (The exact products should be subject to confirmation by seller) Hold the lid down with your hand, Pull the push button as the direction, Panel popup.

1.Remove panel from the bottom box along with the electrical modules.

2. Fix the flooring with spare screws on bottom box and place it in embedded hole.

3. The flooring surface shall be at least level with the ground or 20mm below the ground.

4.Remove lid surface ,Insert the 10--12mm lead head into the terminal of floor box. 5.Fix the panel to the bottom box with screws.



<u>Attentions:</u>

1. Dispose of trash in bottom box and prevent dirt and debris from entering inside.

2. The sealing ring is closely attached to the smooth surface to prevent water leakage.

3. Prevent from alkaline corrosion and humidity.

4.When installing, pay attention to the opening direction, the length of the conductor to the bottom box shall not exceed 10cm, Set aside at least 200mm of cable.

5. When installing and wiring, Product should avoid direct contact with corrosive liquid, gas (strong acid, strong alkali, paint).

Safety Warning:

1. This is a class I product and must be earthed

- 2. This product must be installed/wired by a qualified electrician
- 3.For indoor use only.
- 4.For concrete floor.