

Wenzhou Safewire Electric CO., Ltd.

SPECIFICATION SHEET

PRODUCT NAME:Pop up floor socketPRODUCT No.:HTD-1



ADD: 152 xinguang industrial zone, yueqing city, zhejiang province

(TEL) :0086-577-62799688

(E-mail) : info@safewirele.com

(WEB): http://www.safewirele.com



<u>Technical parameters & characteristic :</u>

1) Working environment:

- 1. The environment temperature:-5°C $^{\prime}/40$ °C
- 2. The rated voltage : 100V~~250V
- 3. Rated current: 10A、13A、16A、20A

2) <u>Characteristic</u>:

1	Model	HTD-1	6	HS Code	8536690000
2	Brand Name	Safewire or OEM brand	7	Market standard	Customized
3	Туре	floor socket	8	Place of origin	Zhejiang, Wenzhou, China
4	Color	Golden, silver	9	Frequency	50Hz~60Hz
5	Grounding	Standard grounding	10	Current Type	AC

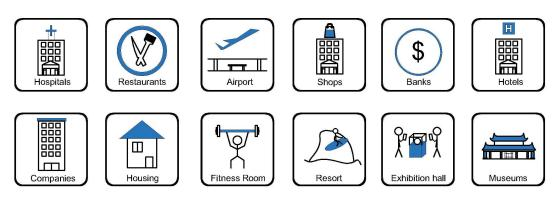
3) *Technical parameters* :

Serial No.	Parameter	Description
1	Panel Material	Brass alloy/Alu alloy
2	Surface finish	Wire drawing/Polishing/Spray painting
3	Panel Dimension(mm)	120*120
4	Cutout(mm)	103x103
5	Capacity of modules	3 ways modules
6	Bracket material	Zinc Alloy & Alu Alloy
7	Sink box Material	Steel+Zinc plated
8	Sink box Thickness:	1.2mm
9	Available modules:	45*45/45*22.5(mm)
10	Damping device (DP):	Normal Pop-up & Soft Pop-up available
11	N.W(kg)	0.89(Brass alloy);0.72(Alu alloy)
12	G.W(kg)	18.6 (Brass alloy);15.2(Alu alloy)
13	Carton size(cm)	44x28x27.3



Wenzhou Safewire Electric Co.,Ltd. No.152 Xingguang Road, Xingguang industry zone, Liushi town, Yueqing, Wenzhou,China ,325604

Application :



- Office and education
- Industry and Engineering
- Presentation and retail;
- Orientation and safety;
- Transit areas and parking;
- Hotels, hospitality and wellness;
- Health, sport and leisure;
- Art and culture;



CE certificate by TUV, Germany



LVD test report

	TEST REPORT				
Report No	50202399 001	-			
Applicant's name:	Feilifu Technology Co., Ltd.				
Applicant's address :	No.18, Chunhui Middle Road, Yongan Industrial Zone, Xiarju County, Taizhou City, Zhejiang Province, China Empty Endosure (Box for Elicctrical Accessories-Floor Box)				
Sample description::					
Model	HTD-1, HTD-1L, HTD-101, HTD-101P, HTD-102, HTD-102P, HTD-103B2R, H 120K, HTD-120KP, HTD-140FK, HTD-140FKP, HTD-146K, HTD-146KP, HTD-	16,			
	HTD-16L, HTD-1602, HTD-1602L, HTD-17X, HTD-17XL, HTD-18, HTD-18L, H				
	180K, HTD-180KP, HTD-2, HTD-2P, HTD-210CK, HTD-210CKP, HTD-26, HT				
	26L, HTD-28, HTD-28L, HTD-3, HTD-3P, HTD-30, HTD-40, HTD-71, HTD-71L HTD-140YK, HTD-140YKP, FD221, FD666-T/LB/H1, FD777-T/F/H1				
Date of receipt of test item	Refer to cover page				
Test location:	Room 02, The 2nd floor No.201, GRG Technological Building, 163 Ping Yun R Tianhe District, Guangzhou, China	i,			
Test standard:	EN 60670-23:2008 in conjunction with EN 60670-1:2005				
Test date(s):	Refer to cover page				
Test result:	The test results are in compliance with the above mentioned standards.				
Date of issue:	Refer to cover page				
Other aspects:	1	_			
NA					




Product Show:



Features:

1.Easy to install: Fast connect wire for terminal block as fast wiring connection.



2. More Strong Scratch Resistance: Surface finish

made from Brass (H62) by combination of tough

material, Aluminum (6061).

3.durable socket receptacle:Using elastic phosphor copper , high conductivity ,pulling and plugging over 15000 times.PC+ABS fireproof : 850 degree C temp.; Oxygen Insulation & Fire

resistance in accordance with UL94 standard.

4. Long lifetime of push button: ,more than 5000 times of push button.

5.More soft and slow damping device:The damping speed of our device is 10 times slower than similar products.Our damping have been patented

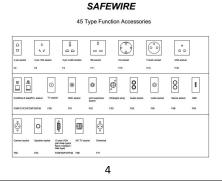




10 Times

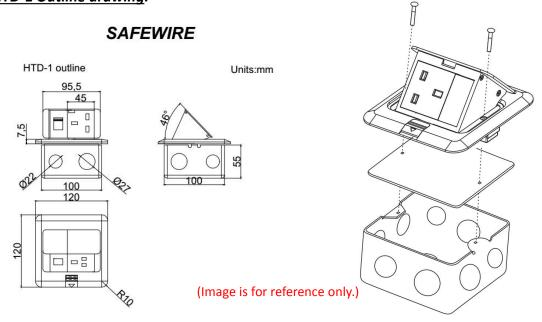
The floor socket equipped with soft starting device, the opening speed of which is 20 times slower than regular products. State for opening: uniform speed, slow.

7.More heavy duty of bottom boxes:Thickness of bottom boxes body is over 1mm. Available for F type 45*45mm type or D type23*26mm international sockets or modules types:





HTD-1 Outline drawing:



Package:20 Pcs inner box into a master carton.Poly bag with box packing.





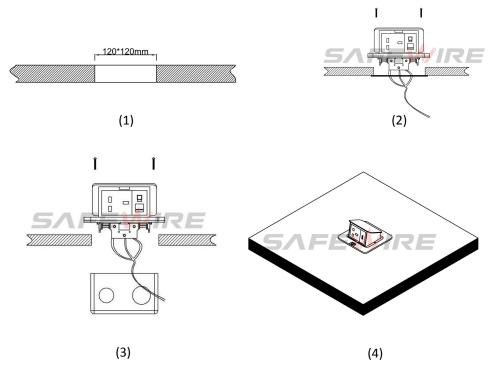
Installation Guide

1. Cut out size : 120*120mm.Install the bottom box with panel into the specified location.

2. Screw mounting frame and panel(for desktop only).

3. Fix the panel and bottom box with screws(This item is for ground installation only).

4. ADjust the tightness of all wiring lines (no influence on opening).



<u>Attentions</u>:

1. Dispose of trash in bottom box and prevent dirt and debris from entering inside.

2. Prevent from corrosive liquid, gas (strong acid, strong alkali, paint) and humidity.

3.When installing, pay attention to the opening direction, the length of the conductor to the bottom box shall not exceed 10cm, Set aside at least 200mm of cable.

4. All dimension quoted are nominal only. Drawings , images and text are for illustrative perposes only and product details and dimension are subject to change without notice.

5. Make sure that the sealing under plate will be jointed tightly with the earth's surface, avoiding seepage

Safety Warning:

1. This is a class I product and must be earthed

- 2. This product must be installed/wired by a qualified electrician
- 3.For indoor use only.
- 4.For concrete floor.